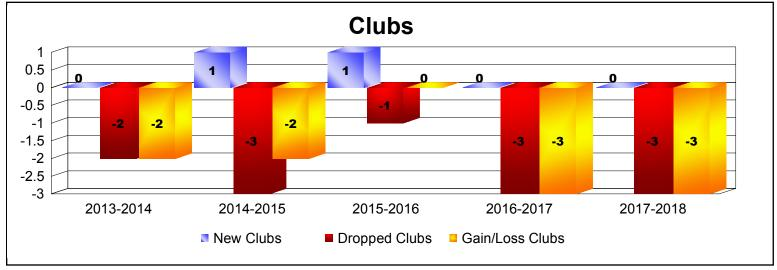
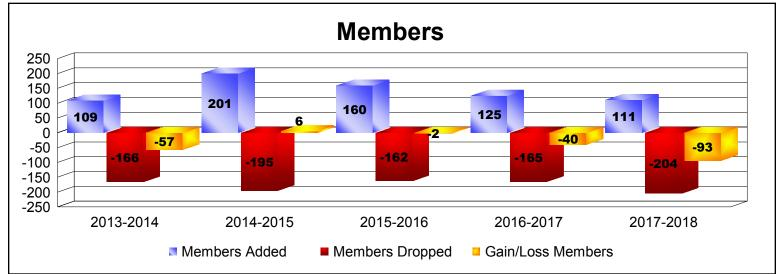
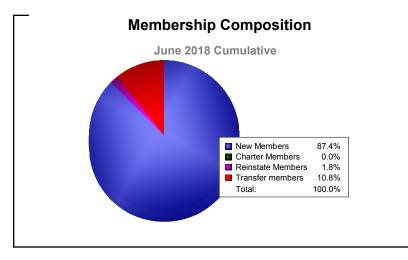
District 36 O

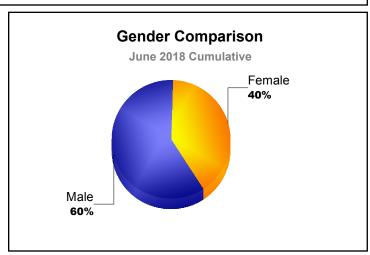
As of June 2018 Cumulative

Year	New Clubs	Dropped Clubs	Gain/ Loss Clubs	New Members	Charter Members	Reinstate Members	Transfer Members	Total Member Added	Total Members Dropped	Gain/ Loss Members
2013-2014	0	-2	-2	81	1	7	20	109	-166	-57
2014-2015	1	-3	-2	136	33	14	18	201	-195	6
2015-2016	1	-1	0	113	27	9	11	160	-162	-2
2016-2017	0	-3	-3	113	1	7	4	125	-165	-40
2017-2018	0	-3	-3	97	0	2	12	111	-204	-93
Average	0	-2	-2	108	12	8	13	141	-178	-37









MBR0065 Page 1 of 1 8/27/2018 9:21:33AM